Merger and Acquisitions Report of China Securities Industry, 2008

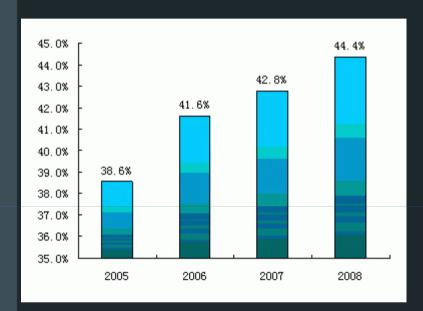


China Securities Companies' number declined to 107 in 2008 from 134 in 2004. Meanwhile market share of top securities companies had realized leaping growth through entrusting and acquisitions. There has been a large scale gap among companies; however, the market competition is still intense and the king has not emerged yet.

China securities companies mainly gain profit from brokerage service and self-operations, which both simply depend on the performance of stock market, but for the services such as investment banking and asset management, foreign competitors have obvious advantages.



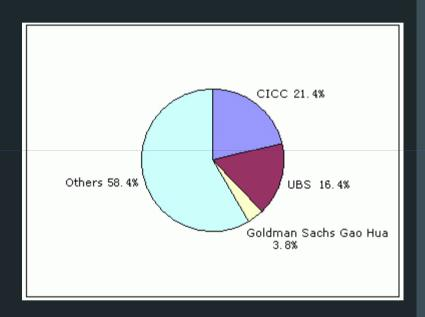
Market Share Distribution of Top 10 Securities Companies by Brokerage Service



Source: ResearchInChina

By Aug 2008, China has seven joint venture brokers as follows: CICC, Goldman Sachs Gao Hua, UBS, BOC, CESL, Daiwa SMBC-SSC Securities and CS Founder Securities. Among which, CICC, Goldman Sachs Gao Hua and UBS together shared 41.6% of IPO projects in China stock market.

Market Share Distribution of Joint Venture Securities Companies by IPO Projects in China Stock Market, 2007



Source: ResearchInChina



Moreover, the control power of the top three is held by one party, for example, CICC is controlled by China side but UBS and Goldman Sachs Gao Hua are controlled by foreign side. As for others without clear dominators, they had a less profitability.

Based on authoritative statistics of CSRC and China Securities Industry Association, this report analyses the status quo of china securities industry merger and acquisitions, as well as the political environment, M&A cases and key companies, and also points out the M&A trends and risks.






Table of Contents

- 1. Overview of China Securities Market
- 1.1 Market Scale
- 1.1.1 Stock Market
- 1.1.2 Bond Market
- 1.1.3 Futures Market
- 1.2 Influential Factors of Securities Market Long-term
 Development
- 1.2.1 Macroeconomic Conditions
- 1.2.2 Securities Market Reform
- 1.2.3 RMB Appreciation
- 1.3 Policy Analysis
- 2. Competition Pattern of China's Securities Industry
- 2.1 Overview of China Securities Companies
- 2.1.1 Scale and Numbers
- 2.1.2 Business Structure
- 2.1.3 Profitability
- 2.2 Industry Concentration
- 2.3 Joint Venture Securities Companies
- 2.4 Potential Competitors

- 3. M&A of China's Securities Industry
- 3.1 Investment Trend
- 3.2 M&A Trend
- 3.3 M&A Obstacles
 - 4.Competitiveness and M&R Analysis of Major Securities Companies
- 4.1 CITIC Securities Co., Ltd (CITICS)
- 4.1.1 Business Operation
- 4.1.2 Market Position
- 4.1.3 M&R Cases
- 4.1.4 Marketing Networks
- 4.2 Haitong Securities Co., Ltd
- 4.2.1 Business Operation
- 4.2.2 Market Position
- 4.2.3 M&R Cases
- 4.2.4 Marketing Networks
- 4.3 Guotai Junan Securities Co., Ltd. (GTJA)
- 4.3.1 Business Operation
- 4.3.2 Market Position
- 4.3.3 Marketing Networks




- 4.4 GF Securities Co., Ltd (GF)
- 4.4.1 Business Operation
- 4.4.2 Market Position
- 4.4.3 M&R Cases
- 4.4.4 Marketing Networks
- 4.5 China Galaxy Securities Co., Ltd
- 4.5.1 Business Operation
- 4.5.2 Market Position
- 4.5.3 M&R Cases
- 4.5.4 Marketing Networks
- 4.6 Shenyin & Wanguo Securities Co., Ltd. (SYWG)
- 4.6.1 Business Operation
- 4.6.2 Market Position
- 4.6.3 M&R Cases
- 4.6.4 Marketing Networks
- 4.7 Guosen Securities Co., Ltd
- 4.7.1 Business Operation
- 4.7.2 Market Position
- 4.7.3 M&R Cases
- 4.7.4 Marketing Networks
- 4.8 Everbright Securities Co., Ltd
- 4.8.1 Business Operation
- 4.8.2 Market Position
- 4.8.3 M&R Cases

- 4.9 Orient Securities Co., Ltd
- 4.10 China Merchants Securities Co., Ltd
- 5. Market Entry Mode of Foreign Securities Companies
- 5.1 Goldman Sachs Gao Hua Securities
- 5.1.1 Entry Mode
- 5.1.2 Goldman's Position in the Joint-venture and Business Scope
- 5.1.2 Operation Status
- 5.2 CICC
- 5.3 UBS Securities
- 5.4 CS Founder Securities
- 6. Risks and Trend of Establishing Joint Venture Securities Companies in China
- 6.1 Withdraw cases
- 6.2 Risks Analysis
- 6.3 Trend Analysis
- 7. Conclusion

Selected Charts

- Total Market Value of China Stock Market, 2000-2008
- Number of Opening Account of China Securities Market, 2000-2008
- Bond Types Issued in 2007
- Trusteeship Proportion of Various Bonds, 2007
- Bond Proportion Held by various Institutions, 2007
- Trade Volume in China Futures Market, 2001-2008
- RMB Appreciation Trend
- Business Structure of the Top Ten Securities Companies by Net Profit
- Profit of Securities Industry, 2000-1H2008
- Market Share Distribution of the Top Five Securities Companies by Assets Management Scale
- Securities Industry Investment by Region, 2000-2008
- Growth of Total Assets and Shareholders' Equity of CITIC, 2005-2007
- Business Structure of Haitong Securities
- Trade Statistics of China Futures Exchanges, 2007
- Requirements of CSRC for Brokers
- Number of China Securities Companies
- Net Capital of the Top Ten Innovating Brokers, 2005-2007
- TOP 20 Securities Companies by Sales Volume of Stock and Bond, 2007
- Operating Revenue and Net Profit of Securities Companies, 2007
- Top Ten Securities Companies by Brokerage Service, 2007





- Investment Trend of Securities Industry, 2000-2008
- Key Investment Projects, Jun 30 2005-Jun 30 2008
- Sales Revenue and Profit Growth of China Securities Industry, 2005-2007
- Main Acquisition Projects of CITIC, 2000-2008
- Regional Distribution and Number of CITIC's branches
- Financial Result of Haitong Securities, 2005-2007
- Haitong's New Investment Project, 2000-2008
- Financial Result of Guotai Junan Securities, 2006-2007



How to Buy

Product details			How to Order
	USD	File	By email: report@researchinchina.com
Single user	1,800	PDF	By fax: 86-10-82600829
Enterprisewide	2,700	PDF	By online:
Publication date: Sep. 2008			www.researchinchina.com

For more information, call our office in Beijing, China:

Tel: 86-10-82600828

Website: www.researchinchina.com

