

China Fiberglass Industry Report, 2008



Fiberglass has the features like light weight, high-strength, corrosion resistance, heat insulation and cost efficiency, which is widely applied in the traditional and high-tech industries such as construction, transportation, electronics, pipeline, shipbuilding, medical, aviation and wind power equipment.

The global fiberglass industry has maintained a rapid growth since 2002, with China as the key driver. During 2002 to 2006, the production capacity of fiberglass in china has increased dramatically with an annual growth rate of 33%; in contrast, the production capacity of other countries had an annual decline rate of 2% during the same period.

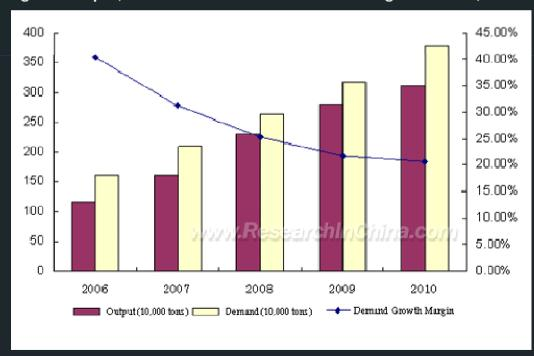


The fiberglass output in china accounted for 38.1% of global output in 2007.

Although the production of fiberglass has maintained a growth, the demand still exceeds supply worldwide. The global fiberglass output was 4.2 million tons in 2007, while the demand was 4.5 million tons. We estimate that global fiberglass demand will reach 5.68 million tons by 2010.

The fiberglass export volume of china was 1.085 million tons in 2007, up 37.3% year on year.

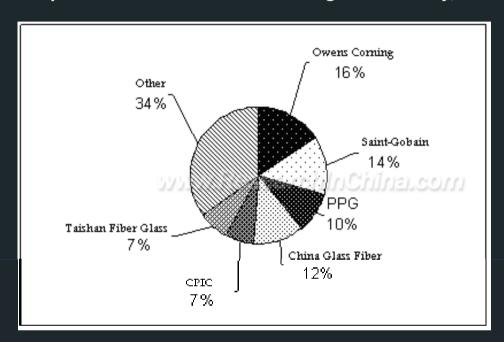
Fiberglass Output, Demand and Demand Growth Margin in China, 2006-2010



Source: China Fiberglass Industry Association



Output Distribution of Global Fiberglass Industry, 2007



Source: China Fiberglass Industry Association

The report data is mainly sourced from China Fiberglass Industry Association, National General Administration of Customs, National Information Center and National Bureau of Statistics.



Table of Contents

- 1 Fiberglass Overview
- 1.1 Definition and Characteristics
- 1.2 Classification and Performance
- 1.3 Production Techniques and Industry Chain
- 1.3.1 Production Techniques in China
- 1.3.2 Four Markets Serve the Downstream Industry
- 2 Global Fiberglass Industry
- 2.1 Market Scale
- 2.2 Entry Barrier
- 2.3 Industry Layout
- 2.4 Research & Development
- 3 China Fiberglass Industry
- **3.** 3.1 Production Techniques
- 3.1.1 It had caught up with the International level
- 3.1.2 High Quality
- 3.2 Cost Advantages
- 3.3 China is becoming the world manufacturer of fiberglass
- 3.4 Top Three Domestic Giants
- 3.5 Rapid Growth of China Fiberglass Industry

- 3.5.1 Political Influences in China
- 3.5.2 Production Capacity will expand fast in the next
 3 years
- 4 Import and Export of China Fiberglass Industry
- 4.1 Mainly Rely on Export in Recent Years
- 4.2 Export and Import Comparison in Recent Years
- 5 Profit Analysis of China Fiberglass Industry
- 5.1 Gross Profit Rate, 2008-2010
- 5.2 Total Profit, 2008-2010
- 6 Fiberglass Demand in China
- 6.1 Demand Growth
- 6.2 Energy-saving and Pollution Reduction has Promoted Rapid Growth of Fiberglass Demand
- 6.3 Construction Industry Demand
- 6.3.1 Building Doors & Windows
- 6.3.2 Waterproof Materials
- 6.3.3 Wall Heat Insulation Materials
- 6.3.4 Highway Roadbed
- 6.4 Automobile Industry Demand
- 6.5 Electronics Industry Demand



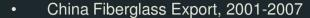
- 6.6 Shipbuilding Industry Demand
- 6.7 Pipeline Demand
- 6.8 Wind Power Equipment Demand
- 6.9 Export Demand
- 6.10 Domestic Demand
- 7 Production and Operation of China Fiberglass Industry
- 7.1 Overview of Manufacturers
- 7.2 Output Value
- 7.3 Sales, Jan-Nov, 2007
- 7.4 Profit, Jan-Nov, 2007
- 7.5 Loss, Jan-Nov, 2007
- 7.6 Export, Jan-Nov, 2007
- 7.7 Floating Assets Turnover, Jan-Nov, 2007
- 8 key Manufacturers in China
- 8.1 Owens Corning
- 8.2 Saint-Gobain
- 8.3 PPG
- 8.4 China Fiberglass Co., Ltd
- 8.5 Taishan Fiber Glass Inc

- 8.6 Chongqing Polycomp International Corp (CPIC)
- 9 Conclusion and Suggestions

Selected Charts

- Pond Kiln Bracing Wire Output and Total Output of Fiberglass in China, 2001-2007
- Post-process Flow of Fiberglass Materials in USA
- Global Output, Demand and Demand Growth of Fiberglass, 2006-2010
- Output Distribution of Global Fiberglass Industry, 2007
- Global Fiberglass R&D Expense
- Comparison between Global and China Fiberglass Output Growth, 2000-2007
- Global and China Fiberglass Production Capacity, 2007-2010
- Global Fiberglass Supply and Demand, 2008-2010
- Foreign Demand to China Fiberglass, 2008-2010
- Level Analysis of Fiberglass and Reinforced Materials in China
- Fiberglass Cost Structure Worldwide
- Gross Profit Margin of Fiberglass in China
- Advantages of China-made Fiberglass
- Developments of Owens Corning in China
- Development of Saint-Gobain in China
- Business Distribution of PPG in China
- Output Ratio of Top Three Fiberglass Manufacturers to Total Output in China, 2007
- Output of Key Fiberglass Manufacturers in China, 2002-2007
- Production Capacity Forecast of Key Fiberglass Manufacturers in China, 2008-2010
- Output Forecast of Key China Fiberglass Manufacturers, 2008-2010





- China Fiberglass Import, 2001-2007
- China Fiberglass Yarn Import and Export, 2001-2007
- China Fiberglass Yarn Import and Export Price, 2002-2007
- China Fiberglass Import and Export Price, 2002-2007
- Gross Profit of China Fiberglass Co., Ltd and CPIC, 2006-H12008
- Fiberglass Application in China and America
- Fiberglass Demand according to Applications in China, 2007
- Functions, Price and Market Share of Door and Window according to kind in China
- Market Distribution of Doors in American
- Market Distribution and Prices of Doors in China
- Fiberglass Demand from Building Material Industry in China, 2007-2010
- Fiberglass Demand from Auto Industry in China, 2007-2010
- Main Applications of Fiberglass Cloth Copper Clad Laminate
- Application of Fiberglass in Printed Circuit Board
- China and Global PCB Output, 2005-2010
- PCB Output Value and Growth in Asia, 2007-2010
- Output of Fiberglass Cloth Copper Clad Laminate and Copper Clad Laminate in China, 2001-2006
- Fiberglass Demand from Copper Clad Laminate, 2007-2010
- Fiberglass Demand from China Yacht Export, 2007-2010
- Economy Performance of Wooden Boat and Fiberglass Boat
- Performance of Glass Steel Pipeline, Carbon Steel Pipeline and Cast Iron Pipeline



- China Wind Power Development Plans
- Global and China Fiberglass Consumption, 2001-2007
- Global Demand for China Fiberglass, 2008-2010
- Fiberglass Demand according to Application in China, 2007-2010
- Regional Distribution of Key Fiberglass Manufacturers in China, 2007
- Number of Fiberglass Manufacturers in China, 2007
- Large, Medium and Small-size Fiberglass Manufacturers in Shandong Province, 2007
- China Fiberglass Production Value by Province and Municipality, 2007
- Production Value of Private and Foreign, Hong Kong, Macau and Taiwan-funded Fiberglass Manufacturers in China, 2007
- Fiberglass Sales by Province and Municipality in China, Jan-Nov, 2007
- Sales and Growth of Large, Medium and Small-size Fiberglass Manufacturers in China, 2007
- Monthly Profit of Large, Medium and Small-size Fiberglass Manufacturers in China, 2006-2007
- Monthly Export and Output of Large, Medium and Small-size Fiberglass Manufacturers, 2007
- Monthly Floating Assets Turnover Times of Fiberglass Manufacturers in China, 2007
- Operating Revenue, Profit and Gross Profit Margin of China Fiberglass Co., Ltd, 2006-H1 2008
- Operating Revenue, Profit and Gross Profit Margin of CPIC, 2006-H1 2008



How to Buy

Product details			How to Order
	USD	File	By email: report@researchinchina.com
Single user	2,500	PDF	By fax: 86-10-82600829
Enterprisewide	3,700	PDF	By online:
Publication date: Nov. 2008			www.researchinchina.com

For more information, call our office in Beijing, China:

Tel: 86-10-82600828

Website: www.researchinchina.com

