


China Fund Industry Report, 2008-2009



By Dec 31 2008, the net asset value of 477 funds was totaled at CNY1.939 trillion, and the share was totaled at 2.574 trillion, increased by 340.9 billion. However, compared to the total net asset value of CNY3.315 trillion in 2007, the total net asset value has dropped 41.5% in 2008.

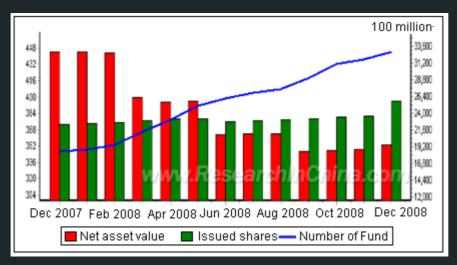
According to Eastmoney, in the first quarter of 2009, a total of 37 funds were issued (5 in Jan, 14 in Feb and 18 in Mar); while only 20 funds were issued in the first quarter of 2008.

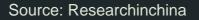
Among the 5 funds issued in Jan 2009, there were 2 monetary funds and 3 bond funs, none of any stock funds; while in Feb 2009, there were 5 stock funds, 6 bond funds and 4 mix funds. Up to Mar 2009, there were 8 stock funds, 7 bond funds and 3 mix funds.



Monthly Fund Scale in China, 2008

Unit: 100million Yuan/100million Share





In 2008, stock funds all had a loss; in contrast, fixed income funds enjoyed a considerable profit: the annual return rate of bond funds exceeded the fixed deposit and the return rate of monetary funds also increased along with the booming of bond market.

Due to the existence of many unfavorable factors, China's stock market in 2009 will be stay unstable. However, there are still many structural investment opportunities in the market, and the performances of funds tend to be more differentiation.



Table of Contents

- 1.Overview of China's Fund Industry, 2008-2009
- 1.1 New regulations on fund supervision
- 1.2 Review of Fund Industry, 2008
- 1.3 Review of Fund Market, 2008
- 1.3.1 Stock fund
- 1.3.2 Fixed Income Fund
- 1.3.3 Fund Custodian Bank
- 1.4 Fund Issue in 2009Q1
- 2. QFII
- 2.1 Status Quo
- 2.2 Existing Problems
- 2.3 Performance
- 2.4 QFII Funds
- 2.4.1 A share fund of Morgan Stanley China
- 2.4.3 Futong Yangtze Fund
- 2.4.3 A share fund of Hang Seng Bank China
- 2.4.4 A50 fund of iShare FTSE Xinhua Index Limited
- 2.4.5 Nikko Asset Management Co., Ltd

- 2.4.6 Deutsche Bank
- 2.4.7 Goldman Sachs
- 2.4.8 Citigroup Global Markets Limited
- 2.4.9 UBS AG
- 2.4.10 Nomura Securities
- 3. Social Security Fund
- 3.1 Overview
- 3.2 Overseas Investments
- 3.3 Domestic Investments
- 4. Private Equity Securities Investment Fund
- 4.1 Definition
- 4.2 Development Courses
- 4.3 Status Quo
- 4.4 Performance
- 5. QDII
- 5.1 Status Quo
- 5.2 Security Products
- 5.3 Banking Products



- 5.4 Insurance Products
- 5.5 Investment Direction of QDII
- 6. Fund Companies
- 6.1 China Southern Fund Management Co., Ltd
- 6.1.1 Company Profile
- 6.1.2 Company Performance
- 6.2 E Fund Management Co., Ltd
- 6.2.1 Company Profile
- 6.2.2 Company Performance
- 6.3 ChinaAMC
- 6.3.1 Company Profile
- 6.3.2 Company Performance
- 6.3.3 Development
- 6.4 Hua An Fund Management Co., Ltd
- 6.4.1 Company Profile
- 6.4.2 Company Performance
- 6.5 Bosera Asset Management Co., Ltd
- 6.5.1 Company Profile
- 6.5.2 Company Performance
- 6.5.3 Development
- 6.6 GF Fund Management Co., Ltd
- 6.6.1 Company Profile
- 6.6.2 Company Performance
- 6.7 Harvest Management Co., Ltd

- 6.7.1 Company Profile
- 6.7.2 Company Performance
- 6.7.3 Strategies on Talents
- 6.8 Yinhua Fund Management Co., Ltd
- 6.8.1 Company Profile
- 6.8.2 Company Performance
- 6.9 Da Cheng Fund Management Co., Ltd
- 6.9.1 Company Profile
- 6.9.2 Company Performance
- 6.10 Guotai Fund Management Co., Ltd
- 6.10.1 Company Profile
- 6.10.2 Company Performance
- 6.11 Invesco Great Wall Fund Management Co., Ltd
- 6.11.1 Company Profile
- 6.11.2 Company Performance
- 6.12 Rongtong Fund Management Co., Ltd
- 6.12.1 Company Profile
- 6.12.2 Company Performance
- 6.13 Fortune SGAM Fund Management Co., Ltd
- 6.13.1 Company Profile
- 6.13.2 Company Performance
- 6.14 Penghua Fund Management Co., Ltd
- 6.14.1 Company Profile
- 6.14.2 Company Performance



- 6.15 China Post & Capital Fund Management Co., Ltd
- 6.15.1 Company Profile
- 6.15.2 Company Performance
- 6.16 China Universal Asset Fund Management Co., Ltd
- 6.16.1 Company Profile
- 6.16.2 Company Performance
- 6.17 Lion Fund Management Co., Ltd
- 6.17.1 Company Profile
- 6.17.2 Company Performance
- 6.18 Greatwall Fund Management Co., Ltd
- 6.18.1 Company Profile
- 6.18.2 Company Performance
- 6.19 China International Fund Management Co., Ltd
- 6.19.1 Company Profile
- 6.19.2 Company Performance
- 6.20 Fullgoal Fund Management Co., Ltd
- 6.20.1 Company Profile
- 6.20.2 Company Performance
- 7. Prospect of Fund market and Innovation of Fund Products, 2009
- 7.1 Market Prospect
- 7.2 Product Innovations

Selected Charts

- Monthly Fund Scale in China, 2008
- The Ranking of Open-end Stock Funds according to Performance in 2008
- Top 10 Open-end Mix Funds by Performance, 2008
- Newly-issued Open-end Mix Funds, 2008
- Top 5 Open-end Bond Funds by Performance, 2008
- Statistics of QFII Qualifications
- Total Shares Held by QFII, end of 2007 and Q1 2008
- Industrial Distribution of Shares Held by QFII, end of 2007 and Q1 2008
- Shareholding status of Morgan Stanley, 1H 2008
- Shareholding status of Morgan Stanley, 2H 2008
- Shareholding status of Fortis Haitong Investment Management Co., 1H 2008
- Shareholding status of Fortis Haitong Investment Management Co., 2H 2008
- Shareholding status of Hang Seng Bank, 1H 2008
- Shareholding status of Hang Seng Bank, 2H 2008
- Shareholding status of Nikko Asset Management Co., 1H 2008
- Shareholding status of Nikko Asset Management Co., 2H 2008
- Shareholding status of Goldman Sachs, 1H 2008
- Shareholding status of Goldman Sachs, 2H 2008
- Shareholding status of Deutsche Bank, 1H 2008
- Shareholding status of Citigroup Global Markets Limited, 1H 2008
- Shareholding status of Citigroup Global Markets Limited, 2H 2008
- Shareholding status of UBS AG, 1H 2008



- Shareholding status of UBS AG, 2H 2008
- Shareholding status of Nomura Securities, 1H 2008
- Shareholding status of Nomura Securities, 2H 2008
- Yields of Social Security Fund, 2000-2007
- Oversea Investments of Social Security Fund
- Domestic Investments of Social Security Fund
- Key Brokers of Private Equity Fund in China
- Top 30 Private Equity Funds in Terms of Yield, 2008
- List of Partial Fund Companies with the Qualification of QDII
- Yield of QDII Funds, 2008
- Capital Stock Structure of China Southern Fund Management Co., Ltd
- Operation Status of Open-end Funds by China Southern Fund Management Co., Ltd
- Operation Status of Close-end Funds by China Southern Fund Management Co., Ltd
- Operation Status of Open-end Funds by Fund Management Co., Ltd
- Operation Status of Close-end Funds by E Fund Management Co., Ltd
- Fund Operation Status of ChinaAMC
- Capital Stock Structure of Hua An Fund Management Co., Ltd
- Operation Status of Open-end Funds by Hua An Fund Management Co., Ltd
- Operation Status of Close-end Funds by Hua An Fund Management Co., Ltd
- Shareholder Structure of Bosera Asset Management Co., Ltd
- Fund Operation Status of Bosera Asset Management Co., Ltd
- Operation Status of Open-end Funds by Bosera Asset Management Co., Ltd
- Operation Status of Close-end Funds by Bosera Asset Management Co., Ltd
- Shareholder Structure of GF Fund Management Co., Ltd



- Fund Operation Status of GF Fund Management Co., Ltd
- Fund Operation Status of Harvest Management Co., Ltd
- Fund Operation Status of Yinhua Fund Management Co., Ltd
- Fund Operation Status of Da Cheng Fund Management Co., Ltd
- Capital Stock Structure of National Stabilisation Fund
- Fund Operation Status of Guotai Fund Management Co., Ltd
- Shareholder Structure of Invesco Great Wall Fund Management Co., Ltd
- Fund Operation Status of Invesco Great Wall Fund Management Co., Ltd
- Fund Operation Status of Rongtong Fund Management Co., Ltd
- Shareholder Structure of Fortune SGAM Fund Management Co., Ltd
- Fund Operation Status of Fortune SGAM Fund Management Co., Ltd
- Fund Operation Status of Penghua Fund Management Co., Ltd
- Fund Operation Status of China Post & Capital Fund Management Co., Ltd
- Fund Operation Status of China Universal Asset Fund Management Co., Ltd
- Shareholder Structure of Lion Fund Management Co., Ltd
- Fund Operation Status of Lion Fund Management Co., Ltd
- Shareholder Structure of Greatwall Fund Management Co., Ltd
- Fund Operation Status of Greatwall Fund Management Co., Ltd
- Fund Operation Status of China International Fund Management Co., Ltd
- Shareholder Structure of Fullgoal Fund Management Co., Ltd
- Fund Operation Status of Fullgoal Fund Management Co., LtdOperation Status of Close-end Funds by China Southern Fund Management Co., Ltd
- Operation Status of Open-end Funds by Fund Management Co., Ltd
- Operation Status of Close-end Funds by E Fund Management Co., Ltd
- Fund Operation Status of ChinaAMC





- Capital Stock Structure of Hua An Fund Management Co., Ltd
- Operation Status of Open-end Funds by Hua An Fund Management Co., Ltd
- Operation Status of Close-end Funds by Hua An Fund Management Co., Ltd
- Shareholder Structure of Bosera Asset Management Co., Ltd
- Fund Operation Status of Bosera Asset Management Co., Ltd
- Operation Status of Open-end Funds by Bosera Asset Management Co., Ltd
- Operation Status of Close-end Funds by Bosera Asset Management Co., Ltd
- Shareholder Structure of GF Fund Management Co., Ltd
- Fund Operation Status of GF Fund Management Co., Ltd
- Fund Operation Status of Harvest Management Co., Ltd
- Fund Operation Status of Yinhua Fund Management Co., Ltd
- Fund Operation Status of Da Cheng Fund Management Co., Ltd
- Capital Stock Structure of National Stabilisation Fund
- Fund Operation Status of Guotai Fund Management Co., Ltd
- Shareholder Structure of Invesco Great Wall Fund Management Co., Ltd
- Fund Operation Status of Invesco Great Wall Fund Management Co., Ltd
- Fund Operation Status of Rongtong Fund Management Co., Ltd
- Shareholder Structure of Fortune SGAM Fund Management Co., Ltd
- Fund Operation Status of Fortune SGAM Fund Management Co., Ltd
- Fund Operation Status of China Post & Capital Fund Management Co., Ltd
- Fund Operation Status of China Universal Asset Fund Management Co., Ltd
- Shareholder Structure of Lion Fund Management Co., Ltd
- Fund Operation Status of Lion Fund Management Co., Ltd
- Shareholder Structure of Greatwall Fund Management Co., Ltd
- Shareholder Structure of Fullgoal Fund Management Co., Ltd



Product details			How to Order
	USD	File	By email: report@researchinchina.com
Single user	1,800	PDF	By fax: 86-10-82600829
Enterprisewide	2,700	PDF	By online:
Publication date: Apr. 2009			www.researchinchina.com

For more information, call our office in Beijing, China:

Tel: 86-10-82600828

Website: www.researchinchina.com

