

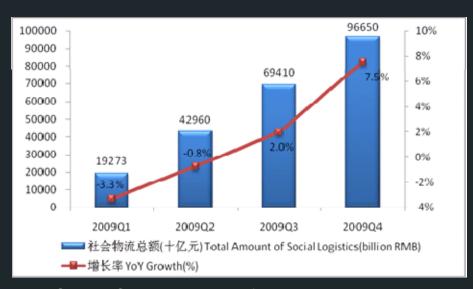
## China Logistics Industry Report, 2009-2010



The total social logistics in China valued RMB96.65 trillion in 2009, up 7.5% over the same period of previous year. In each quarter of 2009, the total amount of social logistics grew at an increasing speed, and the increasing trend surpassed the declining trend in Q3 of 2009, leading to the cumulative growth rate of 2%. This shows that China logistics industry tended to be stable and rebound with the economic recovery. The total social logistics in China valued RMB25.9 trillion in Q1 2010, increasing by 20.8% according to comparable prices. In 2010, China logistics industry will maintain rapid growth.



#### Total Amount and Growth Rate of Social Logistics by Quarter (Cumulative), 2009



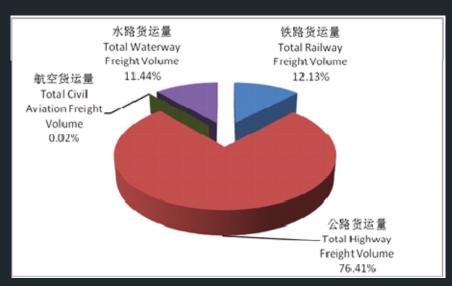
Source: China Federation of Logistics & Purchasing

In 2009, China delivered 27.44 billion tons of cargos, up 12.2% year on year; delivered 11918.85 billion ton-km, up 15.2% year on year. In terms of transport mode, road is still the main force. In 2009, the road freight volume was 20.97 billion tons, accounting for 76.41% of the total freight volume; railway and waterway accounted for 12.13% and 11.44% respectively; only 0.02% was attributable to aviation.

In 2010, China plans to spend RMB700 billion on railway infrastructure construction, and build 450 km railway track, which is higher than the 2009 level. Railway construction can greatly improve rail freight capacity. Coupled with low transport costs and considerable freight volume, railway transport will grab an increasingly larger share of the total freight volume in the future.



#### Freight Volume of Various Modes of Transport in China, 2009



Source: ResearchInChina

This report introduces the status quo and future development direction of railway transportation, road transportation, aviation transportation and waterway transportation. It analyzes the development trends and representative enterprises in the fields of automotive logistics, steel logistics, petrochemical logistics, pharmaceutical logistics, coal logistics and home appliance logistics.

Finally, this report studies 17 representative integrated logistics enterprises to gain an in-depth understanding of China logistics industry.



### **Table of Contents**

- 1. Logistics Industry Development in China
- 1.1 Definition of Logistics Industry
- 1.2 Status Quo
- 1.2.1 Total Social Logistics Volume
- 1.2.2 Total Social Logistics Expense
- 1.2.3 Added Value of Logistics
- 1.2.4 Cargo transportation
- 1.3 Development Characteristics in 2009
- 2. Development Environment Analysis of Logistics Industry in China
- 2.1 Policies
- 2.2 Economies
- 2.2.1 GDP
- 2.2.2 Import & Export
- 2.3 Traffic
- 2.3.1 Road Construction
- 2.3.2 Waterway Construction

- 3. China's Transportation Industry Development
- 3.1 Railway
- 3.1.1 Overview
- 3.1.2 Development Direction
- 3.2 Road
- 3.2.1 Overview
- 3.2.2 Development Direction
- 3.3 Aviation
- 3.3.1 Overview
- 3.3.2 Development Direction
- 3.4 Waterway
- 3.4.1 Overview
- 3.4.2 Development Direction
- 4. Automobile Logistics
- 4.1 Status Quo
- 4.2 Logistics Modes



- 4.3 Development Trend
- 4.4 Key Companies
- 4.4.1 ANJI TNT Automotive Logistics Co., Ltd.
- 4.4.2 China Railway Special Cargo Services Co., Ltd.
- 5. Steel Logistics
- 5.1 Overview
- 5.2 Logistics Modes
- 5.3 Development Trend
- 5.4 Key Companies
- 5.4.1 Minmetals Logistics Group Co., Ltd
- 5.4.2 B&K Group
- 6. Petrochemical Logistics
- 6.1 Overview
- 6.2 Logistics Modes
- 6.3 Key Companies
- 6.3.1 Nanjing Tanker Corporation
- 6.3.2 Sinochem International Corporation
- 7. Household Electric Appliance Logistics
- 7.1 Overview
- 7.2 Development Trend

- 7.3 Key Companies
- 7.3.1 Attend Logistics
- 7.3.2 ANNTO
- 8. Coal Logistics
- 8.1 Overview
- 8.2 Key Companies
- 8.2.1 Dagin Railway Co., Ltd
- 9. Pharmaceutical Logistics
- 9.1 Overview
- 9.2 Development Trend
- 9.3 Key Companies
- 9.3.1 JOINTOWN Pharmaceutical Group
- 9.3.2 Sinopharm Logistics Co., Ltd
- 10. Logistics Development in Key Areas of China
- 10.1 Yangtze River Delta
- 10.1.1 Status Quo
- 10.1.2 Problems Existed
- 10.1.3 Development Prospect in Key Provinces and Cities
- 10.2 Pan-Pearl River Delta



- 10.2.1 Status Quo
- 10.2.2 Advantages
- 10.2.3 Development in Key Provinces and Cities
- 10.3 Bohai Sea Rim
- 10.3.1 Status Quo
- 10.3.2 Development in Key Provinces and Cities
- 11. Key Comprehensive Logistics Companies
- 11.1 UPS
- 11.1.1 Company Profile
- 11.1.2 Performance
- 11.1.3 Smooth Operation of Asia Hub Center
- 11.2 FEDEX
- 11.2.1 Company Profile
- 11.2.2 Performance
- 11.2.3 Larger Input in Chinese Market
- 11.3 DHL
- 11.3.1 Company Profile
- 11.3.2 Performance
- 11.4 P.G. Logistics Group Co., Ltd
- 11.5 Sinotrans Ltd
- 11.5.1 Company Profile
- 11.5.2 Performance

- 11.6 COSCO Logistics
- 11.6.1 Company Profile
- 11.6.2 Performance
- 11.7 China Shipping Group
- 11.7.1 Company Profile
- 11.7.2 Performance
- 11.8 SIPG
- 11.8.1 Company Profile
- 11.8.2 Performance
- 11.9 Ningbo Marine Co., Ltd.
- 11.9.1 Company Profile
- 11.9.2 Performance
- 11.10 FEIMA
- 11.10.1 Company Profile
- 11.10.2 Performance
- 11.11 Zhong Chu Development Stock Co., Ltd.
- 11.11.1 Company Profile
- 11.11.2 Performance
- 11.11.3 Development Prospect
- 11.12 China Merchants Energy Shipping Co., Ltd.
- 11.12.1 Company Profile
- 11.12.2 Performance



- 11.13 Y.U.D. Yangtze River Investment Industry Co., Ltd.
- 11.13.1 Company Profile
- 11.13.2 Performance
- 11.14 ETERNAL Asia
- 11.14.1 Company Profile
- 11.14.2 Performance
- 11.15 China Railway Tielong Container Logistics Co., Ltd.
- 11.15.1 Company Profile
- 11.15.2 Performance
- 11.15.3 Development Prospect
- 11.16 Xinning Logistics
- 11.16.1 Company Profile
- 11.16.2 Performance
- 11.16.3 Development Prospect
- 11.17 ZJS Express
- 12. China's Logistics Industry Development Trend
- 12.1 Problems Existed
- 12.2 Development Trend

### **Selected Charts**

- Total Social Logistics Volume in China, 2006-2009
- Formation of Total Social Logistics Volume in China, 2009
- Total Social Logistics Expense in China, 2006-2009
- Total Social Logistics Expense in China, 2009
- Added Value of China Logistics Industry, 2006-2009
- Added Value of China Logistics Industry, 2009
- China's Total Freight Volume, 2006-2009
- Freight Turnover in China, 2006-2009
- Relevant Policies about China Logistics Industry
- China's GDP, 2007-2010
- Proportion of Social Logistics Cost in GDP in China, 2004-2009
- Import & Export Value in the World by Continent, Q1 2010
- Ranking of Import & Export Value in China by Region, Q1 2010
- Quantity and Value of Key Imported Commodities in China, Apr 2010
- Quantity and Value of Key Exported Commodities in China, Apr 2010
- Import & Export in China, Jan-Apr 2010
- China's "Eleventh Five-Year Plan" for Road Construction
- China's Inland Waterways and Port Layout Planning
- China's "Eleventh Five-Year Plan" for Waterway
- Advantages and Disadvantages of Transportation Modes
- Railway Freight Volume in China, 2006-2009
- Railway Freight Turnover in China, 2006-2009
- Railway Freight Volume of Main Products in China, 2009



- Railway Infrastructure Investment in China, 2008-2011
- Railways to be Completed, 2009-2010
- Road Freight Volume in China, 2006-2009
- Monthly Average Prices of Road Freight in China, 2009-2010
- Aviation Freight Volume in China, 2006-2009
- Aviation Freight Turnover in China, 2006-2009
- Airport Projects to be Completed, 2009-2010
- Waterway Freight Volume in China, 2006-2009
- Waterway Freight Turnover in China, 2006-2009
- Average Freight Prices of Bulk Cargos in China's Coastal Areas, Q1 2010
- Logistics Modes of Major Automobile Manufacturers
- Types and Number of Transporters of China Railway Special Cargo Services Co., Ltd.
- Steel Distribution Channels in China
- Operation of Minmetals Logistics Group Co., Ltd, 2009
- Business Revenue of B&K Group, 2005-2010
- Net Profit of B&K Group, 2005-2010
- Proportion of Chemicals Output Value in Total Output Value in China, 1998-2008.
- Logistics Sectors Involved with Petrochemical Logistics Companies
- Total Revenue of Nanjing Tanker Corporation, 2005-2010
- Net Profit of Nanjing Tanker Corporation, 2005-2010
- Transport Capacity of Nanjing Tanker Corporation, 2009-2013
- Total Revenue of Sinochem International Corporation, 2005-2010
- Net Profit of Sinochem International Corporation, 2005-2010
- Revenue of Sinochem International Corporation by Business, 2009
- Key Home Appliance Manufacturers, Distributors and Logistics Companies in China
- Business Revenue of ANNTO, 2006-2009

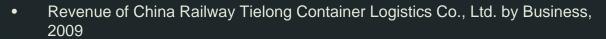


- Net Profit of ANNTO, 2006-2009
- Structure of Main Business Revenue of ANNTO, 2006-2009
- Business Revenue of Daqin Railway Co., Ltd, 2005-2010
- Net Profit of Dagin Railway Co., Ltd, 2005-2010
- Sales Revenue of Sinopharm Logistics Co., Ltd, 2007-2009
- Total Profit of Sinopharm Logistics Co., Ltd, 2007-2009
- Ranking of Logistics Parks in China by Region, 2008-2009
- Container Throughput of Key Ports in Yangtze River Delta, 2009
- Cargo Throughput of Key Ports in Pan-Pearl River Delta, Jan-Nov 2009
- Cumulative Freight Volume of Provinces and Cities in Pan-Pearl River Delta, May 2009
- Cargo Throughput of Key Ports in Bohai Sea Rim, Jan-Nov 2009
- Cumulative Freight Volume of Provinces and Cities in Bohai Sea Rim, May 2009
- Top 10 Logistics Enterprises in China by Business Revenue, 2009
- UPS' Development in China
- Total Revenue of UPS, 2005-2009
- Net Profit of UPS, 2005-2009
- Business Revenue of FedEx, 2005-2009
- Revenue and Profit of FedEx by Department, 2008-2009
- Business Revenue of DHL, 2008-2009
- Express Delivery Business Revenue of DHL by Region, 2008-2009
- Network of P.G. Logistics
- Business of Sinotrans Ltd, 2008-2009
- Turnover of Sinotrans Ltd, 2005-2009
- Before-tax Profit of Sinotrans Ltd, 2005-2009



- Turnover of Sinotrans Ltd by Business, 2009
- Business Revenue of COSCO Logistics, 2005-2010
- Net Profit of COSCO Logistics, 2005-2010
- Revenue of Container Transport Business of COSCO Logistics by Line, 2008-2010
- Freight Volume of Container Transport Business of COSCO Logistics by Line, 2008-2010
- Revenue of Subsidiaries of China Shipping Group, 2008-2010
- Business Revenue and Net Profit of SIPG, 2005-2010
- Main Business Revenue of SIPG, 2009
- Business Revenue and Net Profit of Ningbo Marine Co., Ltd., 2005-2010
- Revenue of Ningbo Marine Co., Ltd. by Business, 2009
- Business Revenue and Net Profit of FEIMA, 2005-2010
- Business Revenue of FEIMA by Region, 2009
- Main Business Revenue of Zhong Chu Development Stock Co., Ltd., 2005-2010
- Net Profit of Zhong Chu Development Stock Co., Ltd., 2005-2010
- Directional Add-issuance Fund-raising Project of Zhong Chu Development Stock Co., Ltd., 2010
- Business Revenue and Net Profit of China Merchants Energy Shipping Co., Ltd., 2005-2010
- Revenue of China Merchants Energy Shipping Co., Ltd. by Business, 2009
- TCE Freight Prices of Dry Bulk Cargo in Spot Market by Ship Model, 2010
- Business Revenue and Profit of Y.U.D. Yangtze River Investment Industry Co., Ltd., 2005-2010
- Business Revenue and Profit of ETERNAL Asia, 2005-2010
- Logistics Business Operation of ETERNAL Asia, 2004-2010





- Main Business Revenue of China Railway Tielong Container Logistics Co., Ltd., 2005-2010
- Net Profit of China Railway Tielong Container Logistics Co., Ltd., 2005-2010
- Main Business Revenue of Xinning Logistics, 2006-2009
- Net Profit of Xinning Logistics, 2006-2009
- Proportion of Main Business Revenue of Xinning Logistics, 2009
- Proportion of Main Business Revenue of Xinning Logistics by Region, 2009
- Projects Invested by Xinning Logistics
- Container Terminals in China, H1 2010



# How to Buy

| Product details            |       |      | How to Order                         |
|----------------------------|-------|------|--------------------------------------|
|                            | USD   | File | By email: report@researchinchina.com |
| Single user                | 1,800 | PDF  | By fax:<br>86-10-82601570            |
| Enterprisewide             | 2,700 | PDF  | By online:                           |
| Publication date: May 2010 |       |      | www.researchinchina.com              |

For more information, call our office in Beijing, China:

Tel: 86-10-82600828

Website: www.researchinchina.com

