

China Security & Protection Industry Report, 2009-2010

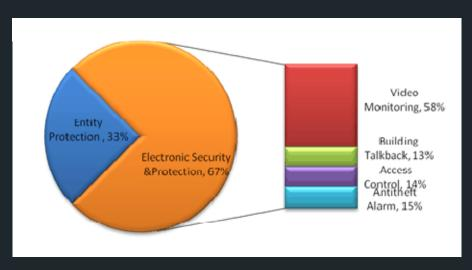


According to the statistics of China Security & Protection Industry Association (CSPIA), the market size of China's security & protection industry reached RMB136 billion in 2008 and RMB149.6 billion in 2009. The rapid development of China's security & protection industry in 2009 was primarily driven by the booming demand from such fields as safe city, road traffic, finance, education, army, etc.

In respect of regional development, China's security & protection industry basically falls into three big bases, i.e. Pearl River Delta, Yangtze River Delta, and Circum-Bohai-Sea Region. Of which, the security & protection industry strip centered by Pearl River Delta has become the processing-intensive region of high-tech security products with largest scale, highest development speed, as well as maximum product quantity & categories.

It is seen from product variety in the market of security equipment manufacturing that, the output value of entity protection products occupies 33% of the gross output value, while that of electronic security & protection products accounts for 67%, of which, the percentage of video monitoring products is 58%, that of building talkback products 13%, that of access control products 14%, and that of security alarm products 15%.

Market Shares of Security & Protection Products



Source: ResearchInChina

This report gives priority to CCTV, DVR, access control system, and smoke detector.

CCTV:

The output of CCTV camera in China increased by 8% in 2009 with the manufacturers converged in South China which enjoys 78% of the market shares.

South China's Fujian Province is the manufacturing base of camera lens and possesses rich experience in production. A lot of lens makers such as Fuzhou Keekoon, Fuzhou Senview, etc. have brought CCTV cameras into production. Centered by Changzhou (Jiangsu Province), Hangzhou (Zhejiang Province) and Shanghai, East China region is with relatively strong capability of product R&D mainly in high-end products like high speed dome camera, IP camera and so forth. The manufacturers in North China are concentrated in Beijing and Tianjin, and they are involved in the development and production of high speed dome camera.

DVR:

The market gross of DVR in China in 2009 grew 19% from a year earlier, with the major manufacturers in Shenzhen-centered Guangdong region and Hangzhou-centered Jiangsu-Zhejiang-Shanghai area. The key manufacturers of DVR cover Hangzhou Hikvision Digital Technology Co., Ltd., Zhejiang Dahua Technology Co., Ltd., Zhejiang DALI Technology Co., Ltd., Suzhou KEDACOM, Shanghai Accella Technologies Limited, Shanghai Howell Electronics Co., Ltd., Shenzhen Tmvideo, Shenzhen Tungson Ages Tech Co., Ltd., Shenzhen Wave-particle Technology Co., Ltd., COSHIP Electronics Co., Ltd., Streaming Video Technology, etc. Of which, Dahua, Hikvision and DALI hold a total market share of over 70%.

Access Control System:

There were approximately 700 manufacturers of access control system (including parking lots, all-in-one cards, card readers, etc.) in China in 2009, and the market size was up by 20% from a year earlier. By region, China's production bases of access control products converge in Shenzhen, Beijing, Shanghai, Fujian, Jiangsu, etc., among which, Shenzhen and Beijing take a respective market share of 30.2% and 24.8%, followed by Shanghai with about 10.5% market shares.



Smoke Detector:

In 2009, there were more than 110 manufacturers of fire detection and alarm products in China, and the annual output value of fire detection & alarm and fire fighting linkage control system products was more than RMB3.8 billion. Among all fire detectors installed every year in Chinese market, China-made brands approximate the proportion of 2/3 while the import brands seize about 1/3. Chinese manufacturers are centralized in Guangzhou, Shenzhen, etc.



Table of Contents

- 1 Status Quo & Development Trend of China's Security & Protection Market
- 1.1 Overview
- 1.2 Segmented Market & Scale
- 1.2.1 CCTV
- 1.2.2 DVR
- 1.2.3 Access Control System
- 1.2.4 Smoke Detector
- 1.3 Progress in Security Technology & Trend Analysis
- 1.3.1 CCTV
- 1.3.2 DVR
- 1.3.3 Access Control System
- 1.3.4 Smoke Detector
- 1.4 Market Development Trend
- 1.4.1 CCTV
- 1.4.2 DVR
- 1.4.3 Access Control System
- 1.4.4 Smoke Detector

- 1.4.5 Video Monitoring
- 2 Suppliers of Chip for Security Products in China
- 2.1 TI
- 2.2 ST
- 2.3 ADI
- 2.4 NEC
- 2.5 ATMEL
- 2.6 NXP
- 2.7 Techwell
- 2.8 Shanghai Fudan Microelectronics
- 2.9 CLX Technology
- 3 CCTV System Providers
- 3.1 Shenzhen Skyworth Qunxin Security Technology Co., Ltd.
- 3.2 TCL
- 3.3 Shenzhen Victory Electric Co., Ltd.

- 3.4 Santachi Video Technology Co., Ltd.
- 3.5 Taiwan Video System (Suzhou) Co., Ltd.
- 3.6 Satow Electronic Co., Ltd.
- 3.7 Guangdong Stonesonic Digital Technique Co., Ltd. (Stonesonic)
- 3.8 VTRON Technologies Ltd.
- 3.9 Sunspo CCTV Equipment Co., Ltd.
- 3.10 Guangdong Zhicheng Champion Group Co., Ltd. (Zhicheng Champion)
- 4 DVR Manufacturers
- 4.1 Hangzhou Hikvision Digital Technology Co., Ltd.
- 4.2 Zhejiang Dahua Technology Co., Ltd.
- 4.3 Zhejiang DALI Technology Co., Ltd.
- 4.4 Suzhou KEDACOM
- 4.5 Shanghai Accella Technologies Limited
- 4.6 Shanghai Howell Electronics Co., Ltd.
- 4.7 BlueStar SecuTech Inc.
- 4.8 Beijing Hanbang Technology Corp. Ltd.
- 4.9 Tianjin Tiandy Digital Technology Co., Ltd. (Tiandy Tech)
- 4.10 Shenzhen Tmvideo

- 4.11 Shenzhen Tungson Ages Tech Co., Ltd.
- 4.12 Shenzhen Wave-particle Technology Co., Ltd. (WAPA)
- 4.13 COSHIP Electronics Co., Ltd.
- 4.14 Streaming Video Technology
- 4.15 Wuhan HighEasy Electronic Technology Development Co., Ltd.
- 5 Providers of Access Control System
- 5.1 ZK Software Inc.
- 5.2 Shenzhen Coson Electronic Co., Ltd.
- 5.3 ADEL Group
- 5.4 Hong Kong Promatic Group Ltd.
- 5.5 Anson (ShenZhen) Technology Co., Ltd.
- 5.6 PKU High-Tech
- 5.7 Polymath Technology Development (Xiamen)
 Co., Ltd.
- 5.8 Miaxis Biometrics Co., Ltd.
- 5.9 Shanghai Isvision Technologies Co., Ltd.
- 5.10 Smartech International, LLC
- 5.11 Shanghai Dorcon Technology Co., Ltd.
- 5.12 QS-Tech



- 5.13 Biowell Technology (Suzhou) Co., Ltd.
- 5.14 Guangzhou Sunneo Information Technology Development Co., Ltd.

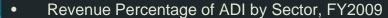
6 Manufacturers of Smoke Detector

- 6.1 lcam
- 6.2 Vesda
- 6.3 Fmst
- 6.4 Xi'an Bokang Group Co., Ltd.
- 6.5 GST
- 6.6 GO-DEX (China) Pty., Ltd
- 6.7 KDLIAN Safety Technology Co., Ltd.
- 6.8 Shezhen shirui Electronics Co., Ltd.
- 6.9 Yucoo Network Equipment Co., Ltd.
- 6.10 Convoy Security Technology Co., Ltd.
- 6.11 Shenzhen Huianjie Sci-Tech Co., Ltd.
- 6.12 Shenzhen Fanhai Sanjiang Electronics Co., Ltd.

Selected Charts

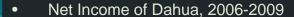
- Market Size of China Security & Protection Industry, 2007-2009
- Market Shares of Security & Protection Products
- Security & Protection Industry Structure
- CCTV System Integration
- Output of CCTV Camera in China, 2006-2010
- Regional Pattern of CCTV in China, 2009
- DVR Video Monitoring System
- Market Capacity Development of DVR in China
- Regional Characteristics of Chinese DVR Manufacturers
- Regional Distribution of DVR Manufacturers in China
- Major Manufacturers of DVR Products in China
- Market Size of Access Control System in China, 2005-2009
- Gross Output Value of Fire Detectors in China, 2007-2010
- Principle and Function of Detector
- Schematic Diagram of Photoelectric Smoke Detector
- Demand of China Security & Protection Monitoring Industry during the 11th Five-Year Plan Period
- Output of IP Camera in China, 2007-2012
- Major Manufacturers of IP Camera, 2007-2009
- Security & Protection Products of TI
- Operation of TI, 2004-2009
- Operation of ST, 2008-2009
- Operation of ST by Region, 2008-2009
- Revenue and Net Income of ADI, FY2005-FY2009





- Revenue Percentage of ADI by Region, FY2009
- Operating Income of NEC, FY2007-FY2009
- Net Income of NEC, FY2007-FY2009
- Revenue of NEC by Sector, FY2008-FY2009
- Operating Income of ATMEL, 2005-2009
- Net Income of ATMEL, 2005-2009
- Revenue and Net Income of NXP, 2007-2009
- Revenue Percentage of NXP by Sector, 2009
- Operating Income of Techwell, 2005-2009
- Net Income of Techwell, 2005-2009
- Operating Income of Fudan Microelectronics, 2005-2009
- Net Income of Fudan Microelectronics, 2005-2009
- Block Diagram of CQ8401 SoC Chip
- Security & Protection Products of TCL
- Operating Income of TCL, 2006-2009
- Net Income of TCL, 2006-2009
- Operation of VTRON, 2006-2009
- Revenue Percentage of VTRON by Product, 1H2009
- Revenue Percentage of VTRON by Sector, 1H2009
- R&D Expenditure Proportion of VTRON, 2006-2009
- Revenue Percentage of VTRON by Region, 1H2009
- Planned Projects of VTRON
- Revenue of Zhicheng Champion, 2006-2008
- Net Income of Zhicheng Champion, 2006-2008
- Operating Income of Dahua, 2007-2009





- Operating Income of Dahua by Product, 2009
- Domestic & Overseas Revenue Proportion of Dahua, 2009
- Operating Income of DALI, 2005-2009
- Net Income of DALI, 2005-2009
- Revenue Percentage of DALI by Region, 1H2009
- Revenue Percentage of DALI by Sector, 1H2009
- DVR Revenue Percentage of DALI, 2004-2008
- Operating Income of COSHIP Electronics, 2005-2009
- Net Income of COSHIP Electronics, 2005-2009
- Major Industrial Fields of GST
- Household Smoke Detector of Convoy Security Technology



How to Buy

Product details			How to Order
	USD	File	By email: report@researchinchina.com
Single user	2,200	PDF	By fax: 86-10-82601570
Enterprisewide	3,300	PDF	By online:
Publication date: July 2010			www.researchinchina.com

For more information, call our office in Beijing, China:

Tel: 86-10-82600828

Website: www.researchinchina.com

