

# China Plastic and Plastic Products Industry Statistics, 2009-2010

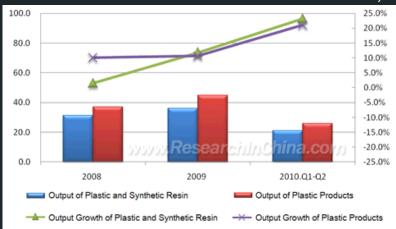


China's plastic and plastic products industry continued to show an upward trend in the first half of 2010. The output of plastic and synthetic resin reached 21.07 million tons, up 23.21% year-on-year. The industrial profit amounted to RMB8.04 billion, up 54% year-on-year. The output of plastic products was 25.76 million tons, up 21.11% year-on-year. The total industrial profit amounted to RMB22 billion, up 55% year-on-year.

From the aspects of output, output value of new products, number of enterprises, total profit, gross margin and export delivery value, the report displays the overall operating data of China plastic and plastic products industry and its sub-sectors including plastic film, plate, pipe, profile, wire, rope and woven goods from 2008 to 2010.

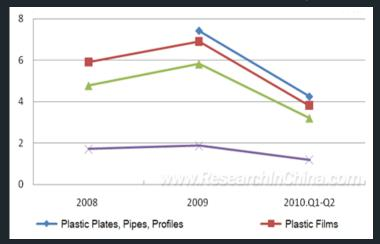


#### Output and YoY Growth of China Plastic and Plastic Products, 2008-2010 (Unit: million tons)



Source: ResearchInChina

Output of Major Plastic Products in China, 2008-2010 (Unit: million tons)



Source: ResearchInChina

Among all sectors of the plastic products industry, plastic plate, pipe and profile have the highest output, which reached 7.41 million tons in 2009 and 4.24 million tons in the first quarter of 2010, while the total profit reached RMB11.14 billion in 2009 and RMB5.4 billion in the first quarter of 2010. The data of the report are updated quarterly.



# **Table of Contents**


- 1. Operation of Primary Plastic and Synthetic Resin Manufacturing Industry
- 1.1 Output
- 1.2 Number of Enterprises
- 1.3 Price Trend
- 1.4 Industrial Profit
- 1.5 Import & Export
- 2. Operation of Plastic Products Manufacturing Industry
- 2.1 Output
- 2.2 Number of Enterprises
- 2.3 Profitability
- 2.4 Import & Export
- 3. Operation of Plastic Film Manufacturing Industry
- 3.1 Output
- 3.2 Number of Enterprises
- 3.3 Profitability

- 3.4 Export Delivery Value
- 4. Operation of Plastic Plate, Pipe and Profile Manufacturing Industry
- 4.1 Output
- 4.2 Number of Enterprises
- 4.3 Profitability
- 4.4 Export Delivery Value
- 5. Operation of Plastic Wire, Rope and Woven Goods Manufacturing Industry
- 5.1 Output
- 5.2 Number of Enterprises
- 5.3 Profitability
- 5.4 Export Delivery Value

### Selected Charts

- Cumulative Output of Primary Plastic, 2008-2010
- Cumulative Output Value of New Products in Primary Plastic and Synthetic Resin Manufacturing Industry, 2Q2008-2Q2010
- Finished Products of Primary Plastic and Synthetic Resin Manufacturing Industry, 1Q2008-2Q2010
- Number of Enterprises in Primary Plastic and Synthetic Resin Manufacturing Industry, 1Q2008-2Q2010
- ABS Price of Jilin Petrochemical, 2008-2010
- PS Price of BASF-YPC, 2008-2010
- Price of Shen Feng Brand PVC of Shanghai Chlor-Alkali Chemical, 2008-2010
- YPC's PP Price, 2008-2010
- LDPE Price of BASF-YPC, 2008-2010
- YPC's HDPE Price, 2008-2010
- YPC's LLDPE Price, 2008-2010
- Cumulative Profit of Primary Plastic and Synthetic Resin Manufacturing Industry, 1Q2008-2Q2010
- Cumulative Import Value of Primary Plastic, 2009-Jun 2010
- Cumulative Import Volume of Primary Plastic, 2009-Jun 2010
- Average Import Unit Price of Primary Plastic, 2009-Jun 2010
- Cumulative Export Delivery Value of Primary Plastic and Synthetic Resin Manufacturing Industry, 1Q2008-2Q2010
- Cumulative Output of Plastic Products, 2008-2010
- Finished Products of Plastic Products Industry, 1Q2008-2Q2010
- Cumulative Output Value of New Products in Plastic Products Industry, 2Q2008-2Q2010





- Cumulative Profit of Plastic Products Industry, 1Q2008-2Q2010
- Gross Margin of Plastic Products Industry, 1Q2008-2Q2010
  - Cumulative Import Value of Plastic Products, 2009-Jun 2010
- Cumulative Import Volume of Plastic Products, 2009-Jun 2010
- Cumulative Average Import Unit Price of Plastic Products, 2009-Jun 2010
- Cumulative Export Value of Plastic Products, 1Q2009-2Q2010
- Cumulative Export Volume of Plastic Products, 1Q2009-2Q2010
- Average Export Unit Price of Plastic Products, 2009-Jun 2010
- Cumulative Export Delivery Value of Plastic Products Industry, 1Q2008-2Q2010
- Cumulative Output of Plastic Films, 2008-2010
- Output Value of New Products in Plastic Film Manufacturing Industry, 2Q2008-2Q2010
- Finished Products of Plastic Film Manufacturing Industry, 1Q2008-2Q2010
  - Number of Enterprises in Plastic Film Manufacturing Industry, 1Q2008-2Q2010
- Cumulative Profit of Plastic Film Manufacturing Industry, 1Q2008-2Q2010
- Gross Margin of Plastic Film Manufacturing Industry, 1Q2008-2Q2010
- Export Delivery Value of Plastic Film Manufacturing Industry, 1Q2008-2Q2010
  - Cumulative Output of Plastic Pipes and Accessories, 2008-2010
- Cumulative Output of Plastic Plates and Sheets, 2008-2010.
  - Cumulative Output Value of New Products in Plastic Plate, Pipe and Profile Manufacturing Industry, 2Q2008-2Q2010
- Finished Products of Plastic Plate, Pipe and Profile Manufacturing Industry, 1Q2008-2Q2010
- Number of Enterprises in Plastic Plate, Pipe and Profile Manufacturing Industry, 1Q2008-2Q2010
- Cumulative Profit of Plastic Plate, Pipe and Profile Manufacturing Industry, 1Q2008-2Q2010



- Gross Margin of Plastic Plate, Pipe and Profile Manufacturing Industry, 1Q2008-2Q2010
- Cumulative Export Delivery Value of Plastic Plate, Pipe and Profile Manufacturing Industry, 1Q2008-2Q2010
- Cumulative Output of Plastic Wires, Ropes and Woven Goods, 2008-2010
- Cumulative Output Value of New Products in Plastic Wire, Rope and Woven Goods Manufacturing Industry, 2Q2008-2Q2010
- Finished Products of Plastic Wire, Rope and Woven Goods Manufacturing Industry, 1Q2008-2Q2010
- Number of Enterprises in Plastic Wire, Rope and Woven Goods
- Manufacturing Industry, 1Q2008-2Q2010
- Cumulative Profit of Plastic Wire, Rope and Woven Goods Manufacturing Industry, 1Q2008-2Q2010
- Gross Margin of Plastic Wire, Rope and Woven Goods Manufacturing Industry, 1Q2008-2Q2010
- Cumulative Export Delivery Value of Plastic Wire, Rope and Woven Goods Manufacturing Industry, 1Q2008-2Q2010



## How to Buy

Product details			How to Order
	USD	File	By email: report@researchinchina.com
Single user	399	PDF	By fax: 86-10-82601570
Enterprisewide	799	PDF	By online:
Publication date: Aug. 2010			www.researchinchina.com

For more information, call our office in Beijing, China:

Tel: 86-10-82600828

Website: www.researchinchina.com

