Investment Report of China Auto & Auto Parts Industry, 2000-2008



The Vertical Portal for China Business Intelligence

Investment Report of China Auto & Auto Parts Industry, 2000-2008

Abstract

- As China automobile industry began walking out of the slow-growth period emerged in the second half of 2004, China auto parts industry has also taken a turn for the better, and the market, stimulated by booming demand, maintains a steady growth. In 2006, the total output value of China auto parts industry reached CNY539.7 billion, up 34.35% year on year, and meanwhile its sales revenue reached CNY527.2 billion, up 34.71% year on year. In 2007, the output value of China auto parts industry reached CNY670 billion and its sales revenue stood at CNY650 billion.
- China passenger car market increased by 50% in 2002 and 2003, and the growth rate maintained 37% and 23% in 2006 and 2007. However, the rapid growth momentum has gradually dropped to below 20% since August, 2007. Catalyzed by high oil prices and high cost, China auto industry's problems accumulated for a long time began being exposed, making China auto industry enter a 1-2 year period of adjustment.

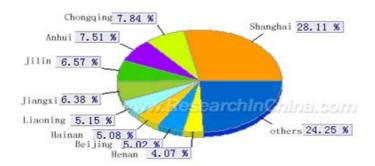
- With rises in raw materials and labor cost, China automobile and auto parts industry is facing some resistance, which will result in a slow down in profit growth.
- This report studies all investment projects financed by 43 listed companies in China automobile and auto parts industry from 2000 to 2008, and sums up the investment trends of China automobile and auto parts industry and the investment features and trends of the listed companies in the industry.
- We have a collection of more than 35,000 pieces of information, released by 1,500 Chinese listed companied, on investment projects financed by fund raising and non fund raising since 2000. After the information is processed by software and studied by analysts, the investment direction report concerning various industries is completed, which is classified by time, region (province, autonomous region and municipality), by purpose and by sector.
- Starting from the year 2000, China's listed auto companies have gone through a fast growth in project investment. Their annual
 investment value jumped to CNY30 billion in 2006 from less than CNY2 billion in 2000. On the whole, China automobile and
 auto parts industry will have a good development in the next several years, however the growth rate of the industry will slow
 down inevitably, given China has not made a breakthrough in opening up overseas market.

The Vertical Portal for China Business Intelligence

Project Investment of China Listed Auto & Auto Parts Companies 2000-2008H1

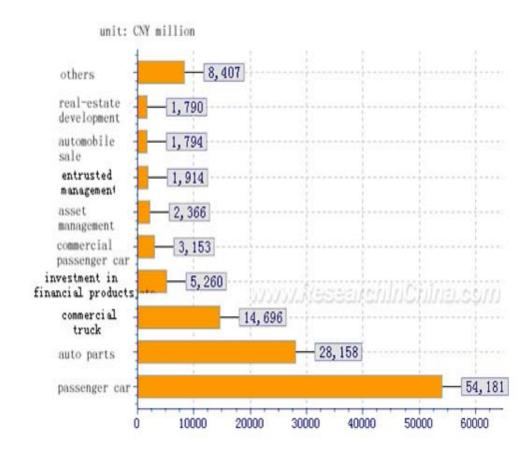
unit: CNY million Fund Raising - Non Fund Raising - 1,727 2008 . 394 - 2,892 2007 - 21, 165 22, 255 2006 - 10, 813 - 1, 328 2005 18,807 - 2,516 2004 8,421 - 1,840 2003 7,805 930 2002 5,568 2, 307 2001 3 08/ 1,830 2000 5000 10000 15000 20000 25000 Source: ResearchInChina

Investment Distribution of China Auto & Auto Parts Industry



(by Region), 2000-2008

Investment Statistics of China Auto & Auto Parts Industry



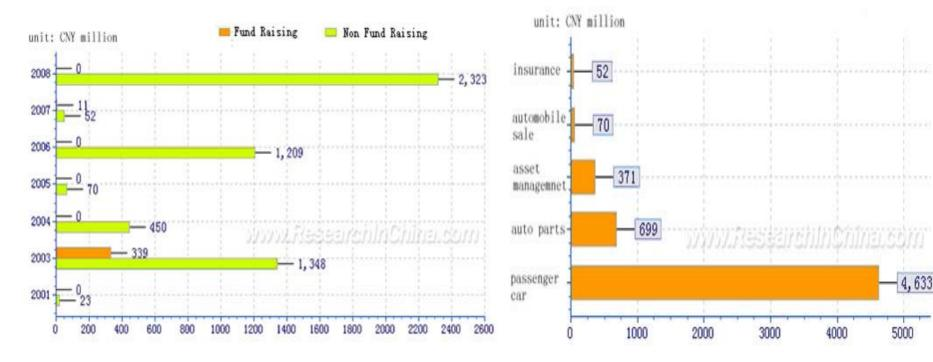
(by Segment), 2000-2008H1

Source: ResearchInChina

Source: ResearchInChina

The Vertical Portal for China Business Intelligence

This report analyzes investment projects of the 43 listed companies, for instance, FAW Car Co., Ltd (000800)



Investment Trend of FAW Car Co., Ltd, 2000-2008H1

Investment Distribution of FAW Car Co. (by Segment) 2000-2008H1

Source: ResearchInChina

Source: ResearchInChina

- Investment Characteristics of FAW .:
- Main business: passenger car, auto parts
 Diversification direction: automobile sale, automobile insurance
- The company introduced model of Mazad6 from Mazda Co. of Japan, and this model has showed strong competitive edge in China's auto market. On the basis of Mazda6, FAW Car developed a series of Benteng car, which is one of its independently innovated car models. Benteng, targeting medium- and low-end customers and Hongqi, targeting high- and medium-end clients, both of which are developed independently by FAW Car, will be its two key brands in the future.
- Note: When you purchase this report, we can update the data to the most recent quarter.

esearch n China

The Vertical Portal for China Business Intelligence

Table of Content

- 1. Investment Orientation of China Automobile & Auto Parts Industry
 - 1.1 Overview of the industry
 - 1.2 Investment characteristics
- 2. Investment Orientation of Listed Passenger Car Companies
 - 2.1 Investment Projects of FAW Car Co.
 - 2.1.1 Investment orientation

•

- 2.1.2 Investment characteristics
- 2.2 Investment Projects of Tianjin FAW Xiali Automobile Co.
- 2.2.1 Investment orientation
- 2.2.2 Investment characteristics
- 2.3 Investment Projects of Jiangxi Changhe Automobile Co.
- 2.3.1 Investment orientation
- 2.3.2 Investment characteristics
- 2.4 Investment Projects of Jinbei Automobile Co.
- 2.4.1 Investment orientation
- 2.4.2 Investment characteristics
- 2.5 Investment Projects of Changan Automobile Co.
- 2.5.1 Investment orientation
- 2.5.2 Investment characteristics
- 2.6 Investment Projects of Changfeng Automobile Co.
- 2.6.1 Investment orientation
- 2.6.2 Investment characteristics
- 2.7 Investment Projects of Haima Investment Group Co.
- 2.7.1 Investment orientation
- 2.7.2 Investment characteristics
- 2.8 Investment Projects of Shanghai Automotive Co.
- 2.8.1 Investment orientation
- 2.8.2 Investment characteristics

- 3. Investment Orientation of Listed Auto Parts Companies
 - 3.1 Investment Projects of Lingyun Industrial Co.
 - 3.1.1 Investment orientation
 - 3.1.2 Investment characteristics
 - 3.2 Investment Projects of Xiangyang Automobile Bearing Share Co.
 - 3.2.1 Investment orientation
 - 3.2.2 Investment characteristics
 - 3.3 Investment Projects of Sichuan Hejia Co., Ltd.
 - 3.3.1 Investment orientation
 - 3.3.2 Investment characteristics
 - 3.4 Investment Projects of Zhejiang Wanfeng Auto Wheel Co., Ltd.
 - 3.4.1 Investment orientation
 - 3.4.2 Investment characteristics
 - 3.5 Investment Projects of Hubei Sanhuan Co.,Ltd.
 - 3.5.1 Investment orientation
 - 3.5.2 Investment characteristics
- 3.6 Investment Projects of Fuyao Glass Industry Group Co.,Ltd.
 - 3.6.1 Investment orientation
 - 3.6.2 Investment characteristics
 - 3.7 Investment Projects of WanXiang QianChao Co.,Ltd.
 - 3.7.1 Investment orientation
 - 3.7.2 Investment characteristics
 - 3.8 Investment Projects of Hubei Aviation Precision Machinery
- Technology Co.,Ltd.
 3.8.1 Investment orientation
 3.8.2 Investment characteristics

- 3.9 Investment Projects of Jiangnan Mould & Plastic Technology Co.,Ltd.
 - 3.9.1 Investment orientation
 - 3.9.2 Investment characteristics
 - 3.10 Investment Projects of Chengdu Tianxing Instrument and Meter Co.,
 - Ltd.
 - 3.10.1 Investment orientation
 - 3.10.2 Investment characteristics
 - 3.11 Investment Projects of Changchun Yidong Clutch Co.,Ltd.
 - 3.11.1 Investment orientation
 - 3.11.2 Investment characteristics
 - 3.12 Investment Projects of Anhui Zhongding Sealing Parts Co.,Ltd.
 - 3.12.1 Investment orientation
 - 3.12.2 Investment characteristics
 - 3.13 Investment Projects of Huangshan Jinma Co.,Ltd.
 - 3.13.1 Investment orientation
 - 3.13.2 Investment characteristics
 - 3.14 Investment Projects of Song Liao Automobile Co.,Ltd.
 - 3.14.1 Investment orientation
 - 3.14.2 Investment characteristics
 - 3.15 Investment Projects of Ningbo Hua Xiang Electronic Co.,Ltd.
 - 3.15.1 Investment orientation
 - 3.15.2 Investment characteristics

- 3.16 Investment Projects of Dongfeng Electronics Technology Co., Ltd.
 - 3.16.1 Investment orientation
 - 3.16.2 Investment characteristics
 - 3.17 Investment Projects of Wei Chai Power Co.,Ltd.
 - 3.17.1 Investment orientation
 - 3.17.2 Investment characteristics
 - 3.18 Investment Projects of Fengfan Co.,Ltd.
 - 3.18.1 Investment orientation
 - 3.18.2 Investment characteristics
 - 3.19 Investment Projects of Guizhou Guihang Automotive Components
- Co.,Ltd.
 - 3.19.1 Investment orientation
 - 3.19.2 Investment characteristics
 - 3.20 Investment Projects of Shenzhen Terca Technology Co.,Ltd.
 - 3.20.1 Investment orientation
 - 3.20.2 Investment characteristics
 - 3.21 Investment Projects of Changchun FAW-Sihuan Automobile Co.,Ltd.
 - 3.21.1 Investment orientation
 - 3.21.2 Investment characteristics
 - 3.22 Investment Projects of Zhejiang Yinlun Machinery Co.,Ltd.
 - 3.22.1 Investment orientation
 - 3.22.2 Investment characteristics

- 4. Investment Orientation Of Listed Commercial Truck Companies
 4.1 Investment Projects of Jiangling Motors Co.,Ltd.
 - 4.1.1 Investment orientation
 - 4.1.2 Investment characteristics
 - 4.2 Investment Projects of CNHTC Jinan Truck Co., Ltd.
 - 4.2.1 Investment orientation
 - 4.2.2 Investment characteristics
 - 4.3 Investment Projects of Dongfeng Motor Co.,Ltd.
 - 4.3.1 Investment orientation
 - 4.3.2 Investment characteristics
 - 4.4 Investment Projects of Beiqi Foton Motor Co., Ltd.
 - 4.4.1 Investment orientation
 - 4.4.2 Investment characteristics
 - 4.5 Investment Projects of Anhui Jianghuai Automobile Group Co.,Ltd.
 - 4.5.1 Investment orientation
 - 4.5.2 Investment characteristics
- 5. Investment Orientation Of Liste Commercial Passenger Car Companies
 5.1 Investment Projects of ZhongTong Bus Holding Co.,Ltd.
 - 5.1.1 Investment orientation
 - 5.1.2 Investment characteristics
 - 5.2 Investment Projects of Yutong Passenger Vehicles Co., Ltd.
 - 5.2.1 Investment orientation
 - 5.2.2 Investment characteristics

- 5.3 Investment Projects of S*ST Yaxing Co.,Ltd.
 - 5.3.1 Investment orientation
 - 5.3.2 Investment characteristics
 - 5.4 Investment Projects of Liaoning SG Automotive Group Co.,Ltd.
 - 5.4.1 Investment orientation
 - 5.4.2 Investment characteristics
 - 5.5 Investment Projects of Xiamen King Long Motor Group Co.
 - 5.5.1 Investment orientation
 - 5.5.2 Investment characteristics
 - 5.6 Investment Projects of Anhui Ankai Automobile Co.
 - 5.6.1 Investment orientation
 - 5.6.2 Investment characteristics
- 6. Investment Orientation of Listed Special Purpose Vehicle Companies
 - 6.1 Investment Projects of Chongqing Dima Industry Co.,Ltd.
 - 6.1.1 Investment orientation
 - 6.1.2 Investment characteristics
 - 6.2 Investment Projects of BaoLong Electronics Group Co.
 - 6.2.1 Investment orientation
 - 6.2.2 Investment characteristics

The Vertical Portal for China Business Intelligence

Selected Charts

Annual Investment of Listed Firms in Auto & Auto Parts Industry, 2000-2008 Investment of Listed Firms in Auto & Auto Parts Industry (by region), 2000-2008 Investment Distribution of Listed Firms in the Industry (by region), 2000-2008 Top 10 Regions in Terms of Investment of Listed Firms in the Industry, 2000-2008 Investment Distribution of Listed Firms in the Industry (by Region), 2000-2008 Investment of Listed Firms by Investment Purpose (Top 10), 2000-2008 Investment Distribution of Listed Firms by Purpose (Top 10), 2000-2008 Investment of Listed Firms in the Industry by Segmented Industry, 2000-2008 Investment Distribution of Listed Firms by Segmented Industry, 2000-2008 Top 10 Companies in Terms of Investment in the Industry, 2000-2008 Non Fund Raising Investment of Listed Firms in the Industry, 2006Q1-2008Q2 Non Fund Raising Investment of Listed Firms by Region, 2006Q1-2008Q2 Top 5 Regions in Terms of Non Fund Raising Investment, 2006Q1-2008Q2 Top 5 Companies in Terms of Non Fund Raising Investment, 2006Q1-2008Q2 Non Fund Raising Investment by Segmented Industry (Top 5), 2006Q1-2008Q2 Annual Investment of FAW Car Co., 2000-2008 FAW Car Investment Distribution by Region, 2000-2008 FAW Car Investment Distribution by Investment Purpose, 2000-2008 FAW Car Investment by Main Investment Purpose, 2000-2008 FAW Car Investment Distribution by Segmented Industry, 2000-2008 FAW Car Investment by Main Segmented Industry, 2000-2008 FAW Car Main Investment Projects, 2000-2008 FAW Car Latest Investment Projects, 2000-2008 FAW Car Main M&A Projects, 2000-2008

The Vertical Portal for China Business Intelligence



Annual Investment of Tianjin FAW Xiali Automobile Co., 2000-2008 FAW Xiali Investment Distribution by Region, 2000-2008 FAW Xiali Investment Distribution by Investment Purpose, 2000-2008 FAW Xiali Investment by Main Investment Purpose, 2000-2008 FAW Xiali Investment Distribution by Segmented Industry, 2000-2008 FAW Xiali Investment by Main Segment Industry, 2000-2008 FAW Xiali Main Investment Projects, 2000-2008 FAW Xiali Latest Investment Projects, 2000-2008 FAW Xiali Main M&A Projects, 2000-2008 Annual Investment of Jiangxi Changhe Automobile Co., 2000-2008 Jiangxi Changhe Investment Distribution by Region, 2000-2008 Jiangxi Changhe Investment Distribution by Investment Purpose, 2000-2008 Jiangxi Changhe Investment by Main Investment Purpose, 2000-2008 Jiangxi Changhe Investment Distribution by Segmented Industry, 2000-2008 Jiangxi Changhe Investment by Main Segmented Industry, 2000-2008 Jiangxi Changhe Main Investment Projects, 2000-2008 Jiangxi Changhe Latest Investment Projects, 2000-2008 Annual Investment of Jinbei Automobile Co., 2000-2008 Jinbei Auto Investment Distribution by Region, 2000-2008 Jinbei Auto Investment Distribution by Investment Purpose, 2000-2008 Jinbei Auto Investment by Main Investment Purpose, 2000-2008 Jinbei Auto Investment Distribution by Segmented Industry, 2000-2008 Jinbei Auto Investment by Main Segmented Industry, 2000-2008 Jinbei Auto Main Investment Projects, 2000-2008 Jinbei Auto Latest Investment Projects, 2000-2008 Jinbei Auto Main M&A Projects, 2000-2008 Annual Investment of Changan Automobile Co., 2000-2008 Changan Auto Investment Distribution by Region, 2000-2008

The Vertical Portal for China Business Intelligence

Changan Auto Investment Distribution by Investment Purpose, 2000-2008 Changan Auto Investment by Main Investment Purpose, 2000-2008 Changan Auto Investment Distribution by Segmented Industry, 2000-2008 Changan Auto Investment by Main Segmented Industry, 2000-2008 Changan Auto Main Investment Projects, 2000-2008 Changan Auto Latest Investment Projects, 2000-2008 Changan Auto Main M&A Projects, 2000-2008 Annual Investment of Changfeng Automobile Co., 2000-2008 Changfeng Auto Investment Distribution by Region, 2000-2008 Changfeng Auto Investment Distribution by Investment Purpose, 2000-2008 Changfeng Auto Investment by Main Investment Purpose, 2000-2008 Changfeng Auto Investment Distribution by Segmented Industry, 2000-2008 Changfeng Auto Investment by Main Segmented Industry, 2000-2008 Changfeng Auto Main Investment Projects, 2000-2008 Changfeng Auto Latest Investment Projects, 2000-2008 Changfeng Auto Main M&A Projects, 2000-2008 Annual Investment Haima Investment Group Co., 2000-2008 Haima Investment Distribution by Region, 2000-2008 Haima Investment Distribution by Investment Purpose, 2000-2008 Haima Investment by Main Investment Purpose, 2000-2008 Haima Investment Distribution by Segment Industry, 2000-2008 Haima Investment by Main Segment Industry, 2000-2008 Haima Main Investment Projects, 2000-2008 Haima Latest Investment Projects, 2000-2008 Haima Main M&A Projects, 2000-2008 Annual Investment of Shanghai Automotive Co., 2000-2008 Shanghai Auto Investment Distribution by Region, 2000-2008 Shanghai Auto Investment Distribution by Investment Purpose, 2000-2008





The Vertical Portal for China Business Intelligence

How to Order

Product details		How to Order
USD	File	By email: report@researchinchina.com
Single user 3,00) PDF	
		By fax: +86-10-82600829
Enterprise Wide 4,50) PDF	
Publication date: July 2008		By online: www.researchinchina.com
For more information, call our office in Beijing, China:		
Tel: +86-10-82600828		
Website: www.researchinchina.com		