


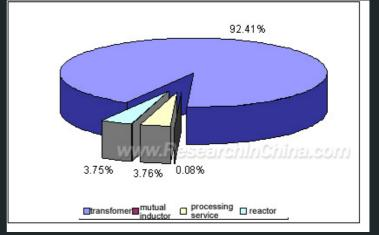
Company Study of Baoding Tianwei Baobian Electric



Baoding Tianwei Baobian Electric Co., Ltd., a flagship
unit of Tianwei Group, has maintained and expanded
the main assets, scientific achievements of large-size
transformer and product brand of Baoding Transformer
Factory. Tianwei Baobian supplies various types of
transformers, mutual inductors and reactors of
1,000kV, 750kV, 500kV, 330kV, 220kV, 110kV and
below to the markets both at home and abroad.

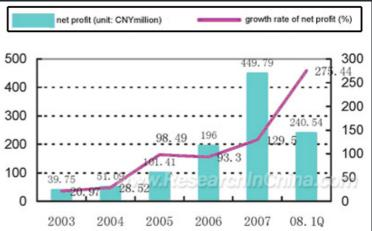


Since 2003, Tianwei Baobian has maintained a ۲ continuous growth in profit. Its profit reached CNY449 million in 2007, about 2.3 times the figure in 2006. In the first quarter of 2008, its profit reached CNY241 million, surpassing 50% of the 2007 total, increasing by 2.75 times year on year. For the details, please refer to the following chart. Such a big jump in profit was mainly attributed to the expansion of transformer business and profit growth of its main equity companies, Tianwei Yingli New Energy Resources Co., Ltd and Xinguang Silicon Science and Technology Co., Ltd.



Structure of Tianwei Baobian Main Business Revenue, 2007

Source: ResearchInChina (note: without photovoltaic products)



Profits of Tianwei Baobian, 2003- Q12008



Table of Contents

- 1.Overview of Baoding Tianwei Baobian Electric Co., Ltd
 1.1 Company profile

 - 1.2 Product structure
 - 1.3 Investment
- 2. Operation Status
 - 2.1 Sustained profit growth in the recent years
 - 2.2 Operation of Tianwei Baobian
 - 2.2.1 Continuous expansion of transformer production and sales
 - 2.2.2 Sustained increase in transformer revenue
 - 2.2.3 A rise in transformer price and improvement of gross profit margin
 - 2.2.4 Growth of orders
 - 2.3 Operation of Tianwei Yingli
 - 2.3.1 Sharp increase in battery component shipment
 - 2.3.2 Excellent profitability
 - 2.4 Operation of Xinguang Silicon

- 3. Company Competition
 - 3.1 Strong bargaining ability of transformer business
 - 3.2 A complete industrial chain of photovoltaic business
- 4. Company Prospect
 - 4.1 Effects of industry development trend and market co mpetition pattern
 - 4.1.1 Electric transmission and transformation industry
 - 4.1.2 Photovoltaic industry
 - 4.1.3 Wind power industry
 - 4.2 Opportunities and challenges
 - 4.2.1 Electric transmission and transformation industry
 - 4.2.2 Photovoltaic industry
 - 4.2.3 Wind power industry

Selected Charts

Shareholding Subsidiaries of Tianwei Baobian Main Business Revenue Structure of Tianwei Baobian, 2007 Investments of Tianwei Baobian, 2007 (CNY) Profits of Tianwei Baobian, 2003- Q12008 Output and Growth of Transformer, 2003- Q12008 Revenue and Growth of Transformer, 2003-Q12008 Unit Price and Gross Profit Margin of transformer, 2003- Q12008 Deposit Received of Tianwei Baobian over Years (CNY million) Profits of Tianwei Yingli, 2004-Q12008 (CNY million) Profit Rate of Tianwei Yingli, 2004-2007 (%) International Price Trend of Polysilicon, 2004-2008 (US\$, kg) Net Profit Trend of Transformer, 2007-2009 (CNY100 million) Demand for Photovoltaic Products, 2004-2010 Photovoltaic Industry Chain of Tianwei Baobian Development Trend of China Power Installed Capacity, 2001-2007 (10,000KKW)



How to Order

Product details		How to Order
USD	File	By email: report@researchinchina.com
Single User 499	PDF	
Enterprise Wide 998	PDF	By fax: 86-10-82600829
Publication date: May 2008		By online: www.researchinchina.com
For more information, please call our office in Beijing, China:		

Tel: +86-10-82600828

Website: www.researchinchina.com

