
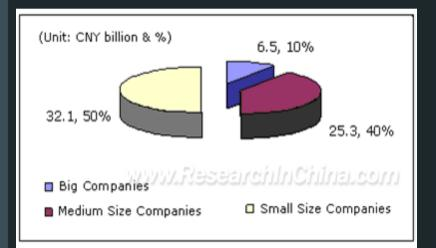
## China Ceramic Industry Report, 2007-2008



By the end of November of 2007, total assets of China's ceramic industry have reached CNY63.82 billion, up 10.98% year on year. In particular, those of small companies have reached CNY32.1 billion, accounting for 50% of the industry total, while those of the large companies amounted to only 10% of the total, indicating that in 2007, China's ceramic industry had a rapid growth, but the concentration degree in the industry was still low.

In China, ceramic industry is classified into the following five categories, building ceramic, daily ceramic, ceramic sanitary ware, special ceramic and other ceramics. In 2007, sales revenue of daily ceramic category reached CNY34.2 billion, up 27.13% compared to the previous year and that of ceramic sanitary ware category was CNY20.2 billion, up 29.5% year on year.

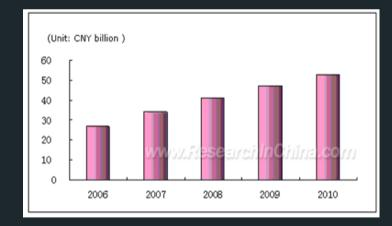
#### Asset Proportions of Large, Medium & Small Sized Ceramic Companies



Source: National Bureau of Statistics of China

Based on the authoritative data from the National Bureau of Statistics of China, China Ceramic Industrial Association, China Building Ceramics & Sanitaryware Association, China Ceramic (<u>www.ctaoci.com</u>) and Shandong Ceramics Association, the report makes a thorough study on China's ceramic manufacturing industry, ceramic related industries, segmented market of ceramics and the key companies.

## Changes in Sales Revenue of Daily Ceramic, 2006-2010



Source: ResearchInChina

## **Table of Contents**

#### 1. Current Situation of China Ceramic Industry

- 1.1 Status Quo of China Ceramic Industry
- 1.1.1 Operation
- 1.1.2 Export in 2007
- **1.2 Related Policies**
- 1.2.1 Reduction of Energy Consumption in Ceramic I ndustry

1.2.2 Standards to Apply for Brand Names in China Ceramic Industry

### 2. Development Environment of China Ceramic Related Industries

2.1 Real Estate2.2 Energy2.2.1 Coal2.2.2 Petroleum and Natural Gas2.2.3 Electricity Power

#### 3. Segmented Markets of China Ceramic Industry

3.1 Building Ceramic3.2 Ceramic Sanitary Ware3.2.1 Operation3.3.2 Financial Indices

# 3.3 Daily Ceramic 3.3.1 Operation 3.3.2 Financial Indices 3.4 Special Ceramic 3.4.1 Operation 3.4.2 Financial Indices

#### 4. Analysis on Ceramic Market by Region 4.1 Ceramic Market in Guangdong 4.1.1 Operation 4.1.2 Financial Indices 4.2 Ceramic Market in Shandong 4.2.1 Operation 4.2.2 Financial Indices 4.3 Ceramic Market in Fujian 4.3.1 Operation 4.3.2 Financial Indices 4.4 Ceramic Market in Hunan 4.4.1 Operation 4.4.2 Financial Indices 4.5 Ceramic Market in Jiangxi 4.5.1 Operation 4.5.2 Financial Indices



5. Companies • 5.1 Chongqing Swell Holding (Group) Co., Ltd 5.1.1 Company Profile 5.1.2 Financial Status 5.1.3 Operation 5.2 Tangshan Ceramic Co., Ltd 5.2.1 Company Profile 5.2.2 Financial Status 5.3 YuYuan Holding Co., Ltd. 5.3.1 Company Profile 5.3.2 Financial Status 5.3.3 Operation 5.4 Jiangsu Gaochun Ceramics Co., Ltd 5.4.1 Company Profile 5.4.2 Financial Status 5.4.3 Operation 5.5 Fujian Guanfu Modern Household Wares Co., Ltd 5.5.1 Company Profile 5.5.2 Financial Status 5.5.3 Operation 5.6 Toto (China) Co., Ltd 5.6.1 Company Profile 5.6.2 Financial Status 5.6.3 Operation 5.7 Shandong Silver Phoenix Co. Ltd 5.7.1 Company Profile 5.7.2 Financial Status 5.7.3 Operation

5.8 Shandong Zibo Huaguang Ceramics Co., Ltd.
5.8.1 Company Profile
5.8.2 Financial Status
5.9 Dalian Insulator Co., Ltd
5.9.1 Company Profile
5.9.2 Operation
5.10 Kangrong Fine Ceramic Co., Ltd
5.10.1 Company Profile
5.10.2 Operation

• 6. Summarization

## **Selected Charts**

Number of Ceramic Companies in China, 2005-2007 Proportions of Large, Medium & Small Size Firms in China Ceramic Industry, 2007 Proportions of Ceramic Company Quantity in Each Region of China, 2007 Export Value & Growth Rates of China Ceramic Industry, 2005-2007 Financial Indicators of Ceramic Manufacturing Industry in 2007 China Ceramic Export Countries and Their Proportions in 2007 Proportions of Export Value of Various Ceramic Products in 2007 Proportions of Real Estate Investment to Fixed Asset Investment and GDP Balanced Supply & Demand of Commercial Buildings and Possibly Stable Prices of Commercial Buildings in 2008 Relatively Balanced Supply & Demand of National Commercial Buildings China Crude Coal Output and Year on Year Growth Rises in Ex-factory Prices of Coal in China International Crude Oil and Natural Gas Prices China Power Output in 2002-2007 Output of Building Ceramic in China, 2003-Aug 2007 Export Value of Building Ceramic and the Growth, 2005-2007 Proportions of Ceramic Tile Export Volume to National Total by Region in 2007 Proportions of Ceramic Tile Export Value to National Total by Regions in 2007 Proportions of Ceramic Sanitary Ware Companies by Size, 2007 Proportions of Ceramic Sanitary Ware Companies by Region, 2007 Output of Ceramic Sanitary Ware and the Growth in China, 2005-2007 Profitability of Ceramic Sanitary Ware in 2007



Debt Paying Ability of Ceramic Sanitary Ware in 2007 Growth Ability of Ceramic Sanitary Ware in 2007 Operation Ability of Ceramic Sanitary Ware in 2007 Proportions of Daily Ceramic Companies by Size, 2007 Proportions of Daily Ceramic Companies by Region, 2007 Profitability of Daily Ceramic in 2007 Debt Paying Ability of Daily Ceramic in 2007 Growth Ability of Daily Ceramic in 2007 **Operation Ability of Daily Ceramic in 2007** Proportions of Special Ceramic Companies by Size, 2007 Proportions of Special Ceramic Companies by Region, 2007 Profitability of Special Ceramic in 2007 Debt Paying Ability of Special Ceramic in 2007 Growth Ability of Special Ceramic in 2007 **Operation Ability of Special Ceramic in 2007** Proportions of Companies by Size in Guangdong Province Main Ceramic Manufacturing Areas and Main Ceramic Manufacturers Assets, Debts and Sales of Guangdong Ceramic Industry, Jan.-Nov.2007 Assets, Debts and Sales of Guangdong Ceramic Sanitary Ware, Jan.-Nov.2007 Assets, Debts and Sales of Guangdong Daily Ceramic, Jan.-Nov.2007 Assets, Debts and Sales of Guangdong Special Ceramic, Jan.-Nov.2007 Financial Indices of Ceramic Industry in Guangdong Financial Indices of Special Ceramic in Guangdong Financial Indices of Daily Ceramic in Guangdong Assets, Debts and Sales of Shandong Ceramic Industry, Jan.-Nov.2007 Assets, Debts and Sales of Shandong Ceramic Sanitary Ware, Jan.-Nov.2007



Financial Indices of Ceramic Industry in Shandong Financial Indices of Special Ceramic in Shandong Financial Indices of Daily Ceramic in Shandong Assets, Debts and Sales of Fujian Ceramic Industry, Jan.-Nov.2007 Assets, Debts and Sales of Fujian Ceramic Sanitary Ware, Jan.-Nov. 2007 Assets, Debts and Sales of Fujian Daily Ceramic, Jan.-Nov.2007 Assets, Debts and Sales of Fujian Special Ceramic, Jan.-Nov.2007 Financial Indices of Ceramic Industry in Fujian Financial Indices of Special Ceramic in Fujian Financial Indices of Daily Ceramic in Fujian Assets, Debts and Sales of Hunan Ceramic Industry, Jan.-Nov.2007 Assets, Debts and Sales of Hunan Ceramic Sanitary Ware, Jan.-Nov.2007 Assets, Debts and Sales of Hunan Daily Ceramic, Jan.-Nov.2007 Assets, Debts and Sales of Hunan Special Ceramic, Jan.-Nov.2007 Financial Indices of Ceramic Industry in Hunan Financial Indices of Special Ceramic in Hunan Financial Indices of Daily Ceramic in Hunan Assets, Debts and Sales of Jiangxi Ceramic Industry, Jan.-Nov.2007 Assets, Debts and Sales of Jiangxi Ceramic Sanitary Ware, Jan.-Nov.2007 Assets, Debts and Sales of Jiangxi Daily Ceramic, Jan.-Nov.2007 Assets, Debts and Sales of Jiangxi Special Ceramic, Jan.-Nov.2007 Financial Indices of Ceramic Industry in Jiangxi Financial Indices of Special Ceramic in Jiangxi Financial Indices of Daily Ceramic in Jiangxi Relationship of Property Rights & Control between Chongqing Swell & Actual Controller Operation Revenue and Total Profits of Chongqing Swell, 2005-2007





Revenue Proportions of Chongging Swell by Product, 2007 Proportions of Domestic & Overseas Business of Chongging Swell, 2007 Operation Revenue and Total Profits of Tangshan Ceramic Group Revenue Proportions of Tangshan Ceramic Group by Product. 2007 Proportions of Domestic & Overseas Business of Tangshan Ceramic Group, 2007 Relationship of Property Rights & Control between Yuyuan Holding & Actual Controller Operation Revenue and Total Profits of Yuyuan Holding Revenue Proportions of Yuyuan Holding by Product, 2007 Operation Revenue of Yuyuan Holding by Sector, 2007 Proportions of Domestic and Overseas Business of Yuyuan Holding, 2007 Operation Revenue and Total Profits of Gaochun Ceramic, 2005-2007 Operation Revenue of Gaochun Ceramic by Product, 2007 Operation Revenue of Gaochun Ceramic by Sector, 2007 Revenue & Total Profits of Fujian Guanfu Modern Household, 2005-2007 Operation Revenue of Fujian Guanfu by Sector, 2007 Main Competitors of Fujian Guanfu Modern Household Operation Revenue of Fujian Guanfu by Region, 2007 TOTO's Businesses in China Total Assets, Sales Revenue and Profits of Shandong Silver Phoenix, 2007 Main Business Revenue and Its Changes of Huaguang Ceramic, 2004-2006 Total Assets, Debts, and Sales Revenues of Dalian Insulator, 2004-2006 Partnership of Kangrong Fine Ceramic Total Assets, Debts, and Sales Revenues of Kangrong Fine Ceramic, 2004-2006 Proportions of Ceramic Companies in China by Size, 2007 Changing Trend of Sales Revenue in Ceramic Industry, 2006-2010 Changing Trend of Sales Revenue in Daily Ceramic, 2006-2010 Changing Trend of Sales Revenue in Ceramic Sanitary Ware, 2006-2010 China Top 10 Special Ceramic Producers Proportions of Ceramic Company Quantity in China by Region, 2007

## How to Buy

Product details			How to Order
	USD	File	By email: report@researchinchina.com
Single user	1,800	PDF	By fax: 86-10-82600829
Enterprisewide	2,700	PDF	By online:
Publication date: Aug. 2008			www.researchinchina.com
For more information, call our office in Beijing, China:			
Tel: 86-10-82600828			

Website: www.researchinchina.com

